TOSHIBA CMOS Digital Integrated Circuit Silicon Monolithic

TC7WB66FK

Dual Bus Switch

The TC7WB66FK is a low on-resistance, high-speed CMOS 2-bit bus switch. This bus switch allows the connections or disconnections to be made with minimal propagation delay while maintaining Low power dissipation which is the feature of CMOS.

When output enable (OE) is at High level, the switch is on; when at Low level, the switch is off.

P-MOS and N-MOS channel block means the device is suitable for analog signal transmission.

All inputs are equipped with protector circuits to protect the device from static discharge.

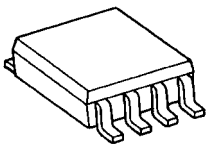

SSOP8-P-0.50A

Weight: 0.01 g (typ.)

Features

- Operating voltage: V_{CC} = 2~5.5 V
- High speed operation: t_{pd} = 0.25 ns (max)
- Ultra-low on resistance: R_{ON} = 5 Ω (typ.)
- ESD performance: Machine model ≥ ±200 V
  Human body model ≥ ±2000 V
- High noise margin: V_{NIL} = V_{NIH} = 28% V_{CC} (min)
- Power-down protection for inputs (control inputs only)
- Package: US8

Pin Assignment (top view)

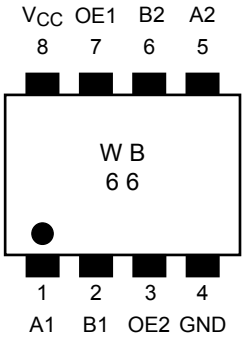

Start of commercial production
2000-12

Truth Table

Inputs OE	Function
H	A port = B port
L	Disconnect

System Diagram

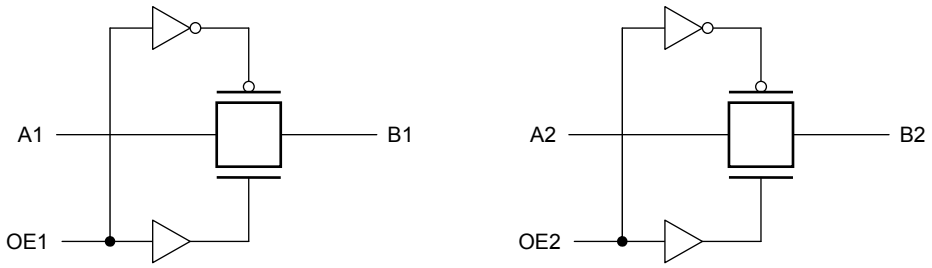

Absolute Maximum Ratings (Note)

Characteristics		Symbol	Rating	Unit
Power supply voltage		V_{CC}	−0.5 to 7.0	V
Control pin input voltage		V_{IN}	−0.5 to 7.0	V
Switch terminal I/O voltage		V_S	−0.5 to V_{CC} + 0.5	V
Clump diode current	Control input pin	I_{IK}	−50	mA
	Switch terminal		±50	
Switch I/O current		I_S	128	mA
Power dissipation		P_D	200	mW
DC V_{CC}/GND current		I_{CC}/I_{GND}	±100	mA
Storage temperature		T_{stg}	−65 to 150	°C

Note: Exceeding any of the absolute maximum ratings, even briefly, lead to deterioration in IC performance or even destruction.
Using continuously under heavy loads (e.g. the application of high temperature/current/voltage and the significant change in temperature, etc.) may cause this product to decrease in the reliability significantly even if the operating conditions (i.e. operating temperature/current/voltage, etc.) are within the absolute maximum ratings and the operating ranges.
Please design the appropriate reliability upon reviewing the Toshiba Semiconductor Reliability Handbook ("Handling Precautions"/"Derating Concept and Methods") and individual reliability data (i.e. reliability test report and estimated failure rate, etc).

Operating Ranges (Note)

Characteristics	Symbol	Rating	Unit
Power supply voltage	V_{CC}	2.0 to 5.5	V
Control pin input voltage	V_{IN}	0 to 5.5	V
Switch I/O voltage	V_S	0 to V_{CC}	V
Operating temperature	T_{opr}	−40 to 85	°C
Control pin input rise/fall time	dt/dv	0 to 10	ns/V

Note: The operating ranges must be maintained to ensure the normal operation of the device.
Unused inputs must be tied to either V_{CC} or GND.

Electrical Characteristics

DC Characteristics (Ta = –40~85°C)

Characteristics		Symbol	Test Condition	V_{CC} (V)	Min	Typ. (Note 1)	Max	Unit
Control pin input voltage	"H" level	V_{IH}	—	2.0 to 5.5	0.7 × V_{CC}	—	—	V
	"L" level	V_{IL}	—	2.0 to 5.5	—	—	0.3 × V_{CC}	
Control pin input leakage current		I_{IN}	V_{IN} = 0 to 5.5 V	2.0 to 5.5	—	—	±1.0	μA
Off-state leakage current (switch off)		I_{SZ}	A, B = 0 to V_{CC}, OE = GND	2.0 to 5.5	—	—	±1.0	μA
ON resistance (Note 2)		R_{ON}	V_{IS} = 0 V, I_{IS} = 30 mA	4.5	—	3	7	Ω
			V_{IS} = 4.5 V, I_{IS} = 30 mA	4.5	—	5	15	
			V_{IS} = 2.4 V, I_{IS} = 15 mA	4.5	—	6	12	
			V_{IS} = 0 V, I_{IS} = 24 mA	3.0	—	4	9	
			V_{IS} = 3 V, I_{IS} = 24 mA	3.0	—	7	20	
			V_{IS} = 0 V, I_{IS} = 8 mA	2.0	—	6	12	
			V_{IS} = 2 V, I_{IS} = 8 mA	2.0	—	10	30	
Quiescent supply current		I_{CC}	V_{IN} = V_{CC} or GND, I_{OUT} = 0	5.5	—	—	10	μA

Note 1: The typical values are at Ta = 25°C.

Note 2: Apply the specified current to the switch, then measure the voltages on pins A and B. The on-resistance is the lower of the two.

AC Characteristics (Ta = –40~85°C)

Characteristics	Symbol	Test Condition	V_{CC} (V)	Min	Max	Unit
Propagation delay time (bus to bus)	t_{pLH} t_{pHL}	Figure 1, Figure 2 (Note)	2.0	—	0.5	ns
			3.3 ± 0.3	—	0.35	
			5.0 ± 0.5	—	0.25	
Output enable time	t_{pZL} t_{pZH}	Figure 1, Figure 3	2.0	—	11.5	ns
			3.3 ± 0.3	—	6	
			5.0 ± 0.5	—	4.5	
Output disable time	t_{pLZ} t_{pHZ}	Figure 1, Figure 3	2.0	—	11.5	ns
			3.3 ± 0.3	—	6.5	
			5.0 ± 0.5	—	5	

Note: The propagation delay time is calculated by the RC (on-resistance and load capacitance) time constant.

Capacitive Characteristics (Ta = 25°C)

Characteristics	Symbol	Test Condition	V_{CC} (V)	Typ.	Unit
Control pin input capacitance	C_{IN}	(Note)	5.0	3	pF
Switch terminal capacitance	$C_{I/O}$	OE = GND (Note)	5.0	10	pF

Note: Guaranteed by design.

AC Test Circuit

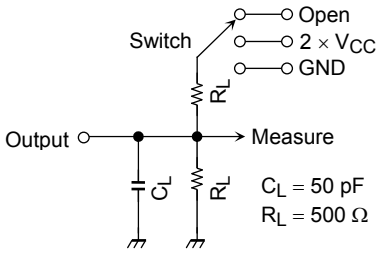

Parameter	Switch
t_{pLH}, t_{pHL}	Open
t_{pLZ}, t_{pZL}	$2 \times V_{CC}$
t_{pHZ}, t_{pZH}	GND

Figure 1

AC Waveform

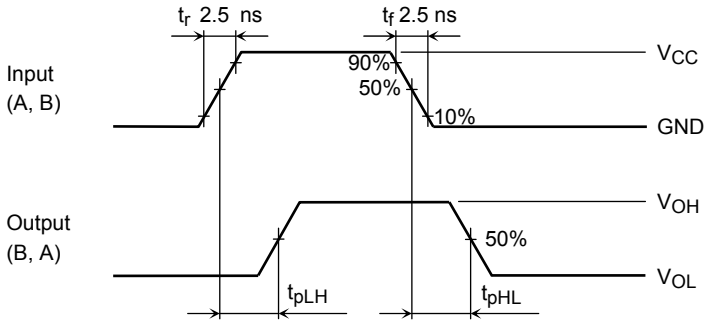

Figure 2 t_{pLH}, t_{pHL}

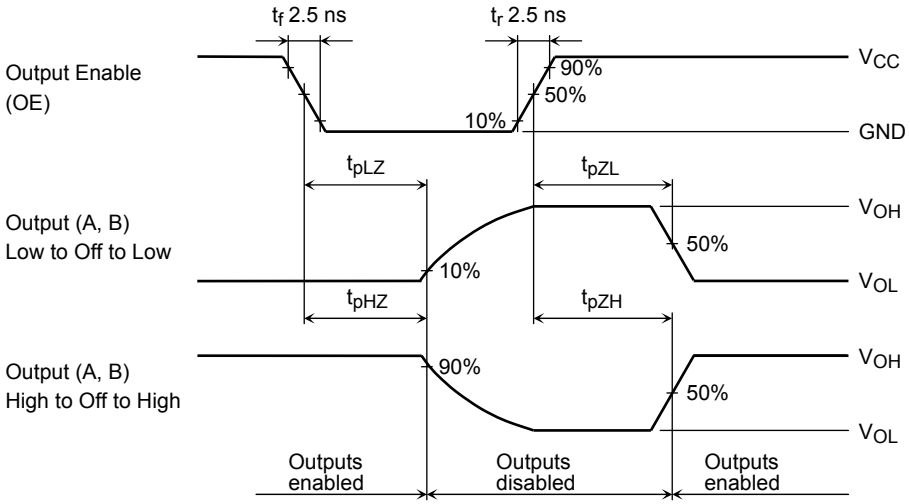

Figure 3 t_{pLZ}, t_{pHZ}, t_{pZL}, t_{pZH}

Package Dimensions

SSOP8-P-0.50A

Unit : mm

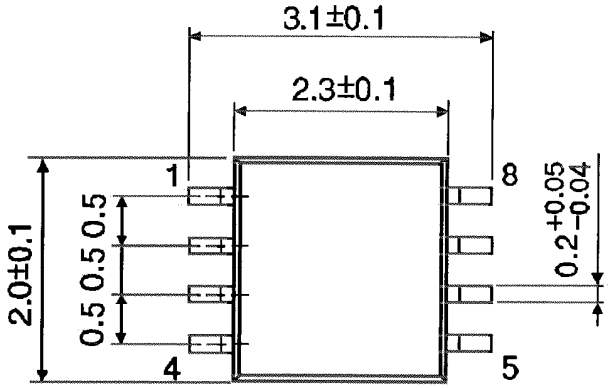

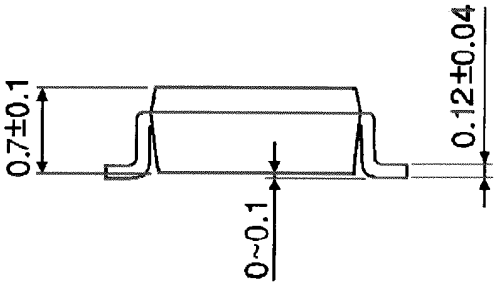

Weight: 0.01 g (typ.)

RESTRICTIONS ON PRODUCT USE

- Toshiba Corporation, and its subsidiaries and affiliates (collectively "TOSHIBA"), reserve the right to make changes to the information in this document, and related hardware, software and systems (collectively "Product") without notice.
- This document and any information herein may not be reproduced without prior written permission from TOSHIBA. Even with TOSHIBA's written permission, reproduction is permissible only if reproduction is without alteration/omission.
- Though TOSHIBA works continually to improve Product's quality and reliability, Product can malfunction or fail. Customers are responsible for complying with safety standards and for providing adequate designs and safeguards for their hardware, software and systems which minimize risk and avoid situations in which a malfunction or failure of Product could cause loss of human life, bodily injury or damage to property, including data loss or corruption. Before customers use the Product, create designs including the Product, or incorporate the Product into their own applications, customers must also refer to and comply with (a) the latest versions of all relevant TOSHIBA information, including without limitation, this document, the specifications, the data sheets and application notes for Product and the precautions and conditions set forth in the "TOSHIBA Semiconductor Reliability Handbook" and (b) the instructions for the application with which the Product will be used with or for. Customers are solely responsible for all aspects of their own product design or applications, including but not limited to (a) determining the appropriateness of the use of this Product in such design or applications; (b) evaluating and determining the applicability of any information contained in this document, or in charts, diagrams, programs, algorithms, sample application circuits, or any other referenced documents; and (c) validating all operating parameters for such designs and applications. **TOSHIBA ASSUMES NO LIABILITY FOR CUSTOMERS' PRODUCT DESIGN OR APPLICATIONS.**
- **PRODUCT IS NEITHER INTENDED NOR WARRANTED FOR USE IN EQUIPMENTS OR SYSTEMS THAT REQUIRE EXTRAORDINARILY HIGH LEVELS OF QUALITY AND/OR RELIABILITY, AND/OR A MALFUNCTION OR FAILURE OF WHICH MAY CAUSE LOSS OF HUMAN LIFE, BODILY INJURY, SERIOUS PROPERTY DAMAGE AND/OR SERIOUS PUBLIC IMPACT ("UNINTENDED USE").** Except for specific applications as expressly stated in this document, Unintended Use includes, without limitation, equipment used in nuclear facilities, equipment used in the aerospace industry, medical equipment, equipment used for automobiles, trains, ships and other transportation, traffic signaling equipment, equipment used to control combustions or explosions, safety devices, elevators and escalators, devices related to electric power, and equipment used in finance-related fields. **IF YOU USE PRODUCT FOR UNINTENDED USE, TOSHIBA ASSUMES NO LIABILITY FOR PRODUCT.** For details, please contact your TOSHIBA sales representative.
- Do not disassemble, analyze, reverse-engineer, alter, modify, translate or copy Product, whether in whole or in part.
- Product shall not be used for or incorporated into any products or systems whose manufacture, use, or sale is prohibited under any applicable laws or regulations.
- The information contained herein is presented only as guidance for Product use. No responsibility is assumed by TOSHIBA for any infringement of patents or any other intellectual property rights of third parties that may result from the use of Product. No license to any intellectual property right is granted by this document, whether express or implied, by estoppel or otherwise.
- **ABSENT A WRITTEN SIGNED AGREEMENT, EXCEPT AS PROVIDED IN THE RELEVANT TERMS AND CONDITIONS OF SALE FOR PRODUCT, AND TO THE MAXIMUM EXTENT ALLOWABLE BY LAW, TOSHIBA (1) ASSUMES NO LIABILITY WHATSOEVER, INCLUDING WITHOUT LIMITATION, INDIRECT, CONSEQUENTIAL, SPECIAL, OR INCIDENTAL DAMAGES OR LOSS, INCLUDING WITHOUT LIMITATION, LOSS OF PROFITS, LOSS OF OPPORTUNITIES, BUSINESS INTERRUPTION AND LOSS OF DATA, AND (2) DISCLAIMS ANY AND ALL EXPRESS OR IMPLIED WARRANTIES AND CONDITIONS RELATED TO SALE, USE OF PRODUCT, OR INFORMATION, INCLUDING WARRANTIES OR CONDITIONS OF MERCHANTABILITY, FITNESS FOR A PARTICULAR PURPOSE, ACCURACY OF INFORMATION, OR NONINFRINGEMENT.**
- Do not use or otherwise make available Product or related software or technology for any military purposes, including without limitation, for the design, development, use, stockpiling or manufacturing of nuclear, chemical, or biological weapons or missile technology products (mass destruction weapons). Product and related software and technology may be controlled under the applicable export laws and regulations including, without limitation, the Japanese Foreign Exchange and Foreign Trade Law and the U.S. Export Administration Regulations. Export and re-export of Product or related software or technology are strictly prohibited except in compliance with all applicable export laws and regulations.
- Please contact your TOSHIBA sales representative for details as to environmental matters such as the RoHS compatibility of Product. Please use Product in compliance with all applicable laws and regulations that regulate the inclusion or use of controlled substances, including without limitation, the EU RoHS Directive. **TOSHIBA ASSUMES NO LIABILITY FOR DAMAGES OR LOSSES OCCURRING AS A RESULT OF NONCOMPLIANCE WITH APPLICABLE LAWS AND REGULATIONS.**